
METALARC® POWERBALL® Ceramic

High CRI, Ceramic Metal Halide Medium & Mogul Lamps



Key Features & Benefits

Advantages of POWERBALL Ceramic Arc Tube Technology

- Up to 94 CRI and excellent red rendering (R9), yields more natural and vibrant colors and crisp whites
- · Long life and high efficacy
- Superior color stability over the life of the lamp
- Improved lamp-to-lamp color consistency*
- METALARC PRO-TECH® design for open fixture applications. It significantly reduces UV output and minimizes discoloration and fading of materials
- · Pulse start arc tube technology
- Open fixture rated products improve fixture efficiency and simplify maintenance
- QUICK 60+® System Warranty when paired with QUICKTRONIC® MH electronic metal halide ballasts



*Compared to standard metal halide lamps.

METALARC POWERBALL Ceramic E17, ED17, BT28, BT37, ET18 and ET23.5 high wattage lamps meet today's color critical needs by combining conventional metal halide pulse start characteristics such as good efficacy and long life with improved lamp-to-lamp color consistency and high CRI (R9).

Compared to conventional quartz metal halide products, SYLVANIA POWERBALL Ceramic arc tube metal halide lamps exhibit less color variation and higher efficacy.

METALARC POWERBALL Ceramic lamps feature a superior performance, spherical arc tube geometry that maximizes lumen output, lumen maintenance color consistency and lamp life. They operate on existing ANSI specified magnetic ballasts and on compatible electronic ballasts. The lamps can be used in

appropriate existing fixtures designed for metal halide lamps of similar wattages and configurations. To maximize energy savings, system performance and system warranty, consider operating these lamps on QUICKTRONIC MH electronic metal halide ballasts.

Product Offering

Wattage	Bulb Shape	Outer Jacket	Fixture
50, 70, 100, 150, 250, 320	E17, ED17, BT28, BT37	Clear and Coated	Open or Enclosed Rated
70, 100, 150, 200	E17, ED17, ET18, ET23.5	Clear and Coated	Enclosed Rated Only
See Notes Section for n	nore fixture information	on.	

Application Information

Applications

- Accent lighting
- Display lighting
- Flood lighting
- Industrial high bays
- Landscape luminaires
- · Recessed downlights
- Retail

Application Notes

METALARC Ceramic protected (MCP) E17, ED17, BT28 and BT37 lamps are rated for use in both open and enclosed rated fixtures. METALARC Ceramic (MC) E17, ED17, E18 and ET23.5 lamps are rated for use in enclosed fixtures only.

Ballast Information

Contact your OSRAM SYLVANIA representative or visit www.sylvania.com for a list of compatible electronic control systems and download the latest Ballast Technology & Specification Guide.



Specification Data

Fixture Description:	Туре
Project/Job:	_
SYLVANIA lamp:	
SYLVANIA ballast:	
Notes:	

Ordering Information

For Open o	r Enclosed Rated Fixtures					_					
ltem Number	Ordering Abbreviation	Watts	Bulb	ANSI ³ Base	Rated Code	Average Initial Life (hrs.)	Mean Lumens	Lumens	ССТ	CRI	Lamp Efficacy (LPW)
64742	MCP50/U/MED/830 PB	50	ED17	Med.	C110/0	12,000	4,100	2,850	3000K	88	82
64849	MCP50/C/U/MED/830 PB	50	ED17	Med.	C110/0	12,000	3,800	2,640	2900K	88	76
64739	MCP70/U/MED/830 PB	70	ED17	Med.	C98/0	20,000	5,900	4,365	3000K	88	84
64740	MCP70/C/U/MED/830 PB	70	ED17	Med.	C98/0	20,000	5,500	3,900	3000K	88	79
64111	MCP70/U/MED/940 PB	70	ED17	Med.	C98/0	20,000	6,000	4,320	4000K	93	86
64112	MCP70/C/U/MED/940 PB	70	ED17	Med.	C98/0	20,000	5,600	4,000	3800K	93	80
64743	MCP100/U/MED/830 PB	100	ED17	Med.	C90/0	20,000	9,000	6,500	3000K	88	90
64744	MCP100/C/U/MED/830 PB	100	ED17	Med.	C90/0	20,000	8,100	5,100	3000K	88	81
64322	MCP100/U/MED/940 PB	100	ED17	Med.	C90/0	20,000	8,200	6,150	4000K	93	82
64741	MCP150/U/MED/830 PB	150	ED17	Med.	C102/0	20,000	13,000	9,200	3000K	88	87
64742	MCP150/C/U/MED/830 PB	150	ED17	Med.	C102/0	20,000	11,700	8,100	3000K	88	78
64260	MCP200/PS/BU-ONLY/9404	200	BT28	EX39	C190/0	20,000	21,000	17,000	4200K	90	105
64786	MCP250/PS/BU-ONLY/940 PB1,4	250	BT28	EX39	C153/0	20,000	24,000	19,200	4200K	94	96
64821	MCP250/C/PS/BU-ONLY/940 PB1,4	250	BT28	EX39	C153/0	20,000	22,500	18,000	4000K	94	90
64834	MCP320/PS/BU-ONLY/840/BT37 PB4	320	BT37	EX39	C154/0	20,000	37,500	28,125	4000K	88	117
64851	MCP320/C/PS/BU-ONLY/840/BT37 PB4	320	BT37	EX39	C154/0	20,000	36,000	27,000	3900K	88	113
For Enclose	ed Rated Fixtures Only										
64862	MC70/U/MED/830	70	E17	Med.	C98/E	20,000	6,500	4,850	3000K	88	93
64864	MC100/U/MED/830	100	E17	Med.	C90/E	20,000	9,700	7,150	3000K	88	97
64918	MC100/U/ET23.5/942	100	ET23.5	E39	C90/E	24,000	10,000	7,000	4200K	94	100
64915	MC150/U/ET23.5/942	150	ET23.5	E39	C102/E	24,000	15,000	10,500	4200K	90	100
64917	MC200/PS/U/ET18/940 ⁴	200	ET18	E39	C190/E	24,000	21,500	16,125V ^{4,5} 15,050H ^{4,5}	4000K	95	106

- 1. Some M138 Ballasts will meet the requirements of M153 and can be used to operate this lamp. If operated on a ballast having sustaining voltage less than 270V, lamp life will be significantly reduced.
- 2. Wattage will be slightly lower on magnetic ballasts.
- 3. The first letter of the ANSI code represents the lamp type; "C" for ceramic metal halide and "M" for quartz metal halide. The numbers following the lamp type refer to the electrical characteristics required by the ballast to start and operate the lamp reliably. Ceramic, "C", or quartz, "M" lamps with the same electrical characteristic number will operate on the same ballast (per ANSI C78.380-2007). For example, a 150W ceramic lamp with a C102 designation will operate on a 150W metal halide ballast with an M102 designation and vice versa.
- 4. Only operates on electronic ballast

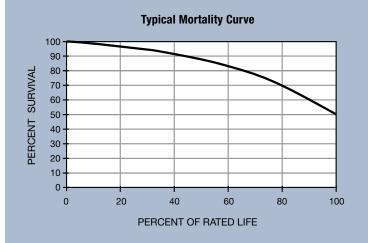
General Notes

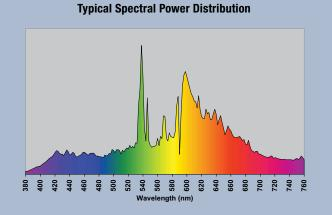
- Contact your local OSRAM SYLVANIA representative for compatible electronic ballasts.
- All ceramic lamps should be used with 4000V pulse rated socket only.

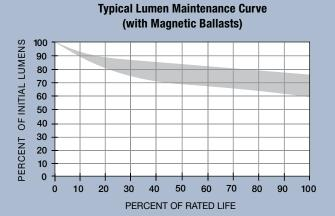
Ordering Guide

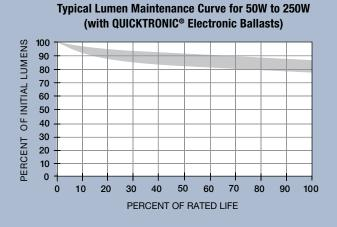
MCP	70 /	C	1	PS	1	U	/ MED	1	830	1	BT37	РВ
$M = METALARC^{\circledast}$	Wattage:	C = Coate	d	Pulse		Operating	Base:		8=80+ CRI		Bulb size	PB=P0WERBALL®
C = Ceramic	50, 70, 100,	$_{-}$ = Clear		Start		position:	MED=Medium		9=90+ CRI		E17, ED17	7,
P = Protected	150, 200,					U = Universal	EX39=Exclusionary Mogul		30=2900K, 3000K		BT28, BT3	37
(METALARC PRO-TECH®)	250, 320					BU-Only = Base Up Only			40=3800K, 3900K,		ET18, ET2	3.5
									4000K, 4200K			

Technical Information



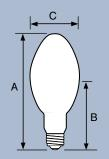


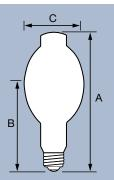




Lamp Dimensions

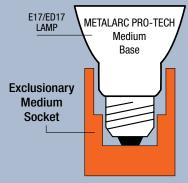
Lamp	(A)	(B)	(C)
Shape	MOL	LCL	Bulb Diameter
E17	5.43" (137.9mm)	3.39" (86.1mm)	2.13" (54.1mm)
ED17	5.00" (127.0mm)	3.00" (76.2mm)	2.125" (54.0mm)
ET18	9.75" (247.7mm)	5.75" (146.1mm)	2.25" (57.2mm)
ET23.5	6.97" (251.7mm)	4.49" (114.0mm)	2.94" (74.7mm)
BT28	8.31" (211.1mm)	5.00" (127.0mm)	3.50" (88.9mm)
BT37	11.5" (292.1mm)	7.01" (178.1mm)	4.60" (116.8mm)



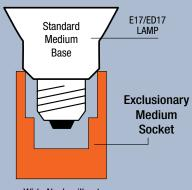


Exclusionary Socket for METALARC PRO-TECH® Lamps

Medium Based Dedicated Socket Comparison

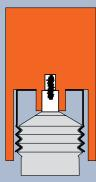


Narrow Neck Allows for Insertion into the Socket

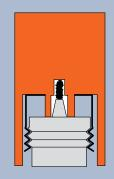


Wide Neck will not fit past Ceramic **Neck in Socket**

Mogul Based Dedicated Socket Comparison







METALARC PRO-TECH Lamp Base in Dedicated Socket

National Electric Code 2005 and later revision require new construction and/or major renovations to use exclusionary sockets (ex. EX39) in open fixtures, or fixture with a lens.

Related Literature

QUICKTRONIC® MH 20W-100W Electronic Metal Halide Systems (Literature Code: ECS054) QUICKTRONIC QHE MH 200W-400W High Efficiency Electronic Metal Halide Systems (Literature Code: ECS123)

WARNING: This lamp can cause serious skin burn and eye inflammation from shortwave Ultraviolet radiation if the outer envelope of the lamp is broken or punctured. Do not use where people will remain for more than a few minutes unless adequate shielding or other safety precautions are used. Lamps that will automatically extinguish when the outer envelope is broken or punctured are commercially available.





SYLVANIA, METALARC, METALARC PRO-TECH and QUICK 60+ are registered trademarks of OSRAM SYLVANIA Inc. SEE THE WORLD IN A NEW LIGHT is a registered trademark of OSRAM SYLVANIA Inc. POWERBALL and QUICKTRONIC are registered trademarks of OSRAM GmbH. Specifications subject to change without notice.

Sample Specification

Lamp(s) shall be METALARC® POWERBALL® Ceramic MC70/U/MED/830 lamp(s), and shall be constructed with a spherical ceramic arc-tube with initial lumens of 6,500 and an average rated life of 20,000 hours. Lamp(s) shall have a CRI of 88, CCT of 3000K, and shall exhibit a maximum color shift of ±150K over life. Lamps shall be rated for enclosed fixture use only.

Lamp(s) shall be METALARC PRO-TECH® POWERBALL Ceramic MCP70/U/MED/830 lamp(s), and shall be constructed with a spherical ceramic arc-tube with initial lumens of 5,900 and an average rated life of 20,000 hours, Lamp(s) shall have a CRI of 88, CCT of 3000K, and shall exhibit a maximum color shift of ±150K over life. Lamps shall be rated for enclosed fixture use only.

Lamps shall be operated on QUICKTRONIC® MH electronic metal halide ballasts and the system shall be covered by the SYLVANIA QUICK 60+® System

United States OSRAM SYLVANIA

100 Endicott Street Danvers. MA 01923 1-800-LIGHTBULB

Trade

Phone: 800-255-5042 Fax: 800-255-5043

National Accounts Phone:

800-562-4671 Fax: 800-562-4674 **OEM/Special Markets**

800-762-7191 Phone: Fax: 800-762-7192

Retail

800-842-7010 Phone: 800-842-7011 Fax: **SYLVANIA Lighting Services**

800-323-0572 Phone: Fax: 800-537-0784

Display/Optic

888-677-2627 Phone: 855-543-1043 Fax:

Canada

OSRAM SYLVANIA LTD.

2001 Drew Road Mississauga, ON L5S 1S4 1-800-LIGHTBULB

Trade

800-263-2852 Phone: 800-667-6772

OEM/Special Markets/Display/Optic

800-265-2852 Phone: Fax: 800-667-6772

Retail

800-720-2852 Phone: 800-667-6772 Fax:

SYLVANIA Lighting Services Phone: 800-663-4268

866-239-1278 Fax:

Mexico

OSRAM MEXICO

Tultitlan/Edo de Mexico

011-52-55-58-99-18-50 Phone:

ENCELIUM Technologies United States

Phone: 201-928-2400 201-928-4028 Fax:

Canada

Phone: 905-731-7678 Fax: 905-731-1401

www.sylvania.com